FACULTY SENATE

PRESENTED BY:
LISA CAMPOS, ED.D
VICE PRESIDENT OF INTERCOLLEGIATE ATHLETICS

GREGG MICHEL, PH.D

ASSOCIATE PROFESSOR - DEPARTMENT OF HISTORY





OVERVIEW OF ATHLETICS

VISION

UTSA Athletics transforms lives as San Antonio's nationally recognized NCAA Division I program.

MISSION

UTSA Athletics develops champions in the classroom, in competition, and in life, while serving as an integral part of the undergraduate student experience, enhancing the visibility of the university and engaging the community.

CORE VALUES

Excellence. Integrity. Unity.

ORGANIZATIONAL CHART



Dr. Lisa Campos **VPIA/Athletics Director**





Linda Oliver **Executive Assistant to** the Director of Athletics



Angelica Barrera Associate Vice Provost Director of Institutional of Student Success



James Weaver Compliance



David Onion Sr. Assoc. VP/ **Development**



Carlos Martinez Chief of Staff/SrVP **Presidents Office**



Mike Bazemore Deputy AD/Finance and Strategic **Initiatives Business** Office, HR, Facilities, Equipment



Christine Moeller Sr. Assoc. AD/ Student Services & **SWA SA Affairs, Sports** Medicine, Strength and Conditioning



Maria Woods Sr. Associate **AD/Administration**



Shanda Hayden Sr. Associate **AD/Academics**



Steve Lautz Sr. Associate AD/Compliance

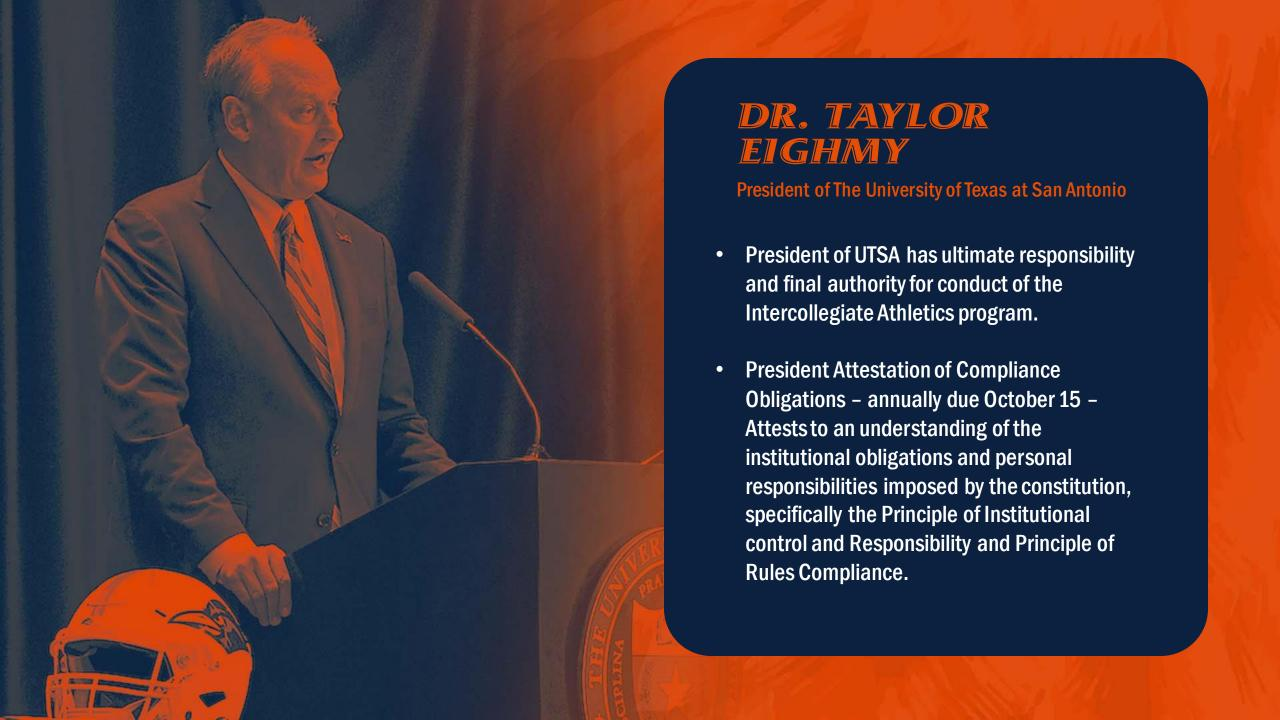


Brendan Hoffer Sr. Associate AD/Development




Darren D'Attilio AVP for Revenue Generation/External Operations









- Designated by the institution to serve as a liaison between the institution and the athletics department.
- Member of the faculty and appointed by the president.
- Representative of the institution in Conference and NCAA affairs.
- Role of the FAR is to:
 - Ensures that the academic institution establishes and maintains the appropriate balance between academics and intercollegiate athletics.
 - Ensures academic integrity of the athletics program
 - Ensures personal well-being of student-athletes
 - Promotes institutional control of intercollegiate athletics by monitoring and assessing rules compliance
 - Enhances the student-athlete experience

INTERCOLLEGIATE ATHLETICS COUNCIL

•Advises UTSA President on all matters of policy and procedures for Intercollegiate Athletics program
•Meet at least three times each academic semester

•FAR serves as the Chair

•Subcommittees:

- •Rules Compliance and Institutional Control
- Academic Integrity
- Student Welfare and Gender and Minority Issues

Voting Members

Non-Voting Liaison Representatives

2 UTSA Students (SGA, Athletic Fee Advisory Committee)

6 Faculty members appointed by President (at least one from Faculty Senate)

Senior VP for Business Affairs
Associate VP for Communications
Marketing and VP for Development and Alumni Relations

2 UTSA Student-Athletes (Male Sport, Female Sport)

VP/Director of Athletics, Sr. Associate AD/Compliance, Sr Associate AD/Senior Woman Administrator, Sr Associate AD/Administration, Sr. Associate AD/Academic Services and Deputy Athletics Director/Finance and Strategic Initiatives.

Representative from: Office of Student Success, Registrar's office, Admissions Office, Financial Aid and Scholarships, Financial Affairs, Institutional Compliance & Risk Services, Office of Auditing and Consulting Services, Office of Equal Opportunity Services and Offices of Housing and Residential Life.

INTERCOLLEGIATE ATHLETICS COUNCIL (FACULTY)



Gregg Michel, Ph.D. Associate Professor of History




Victor DeOliveria, Ph.D.
Professor of Management
Science and Statistics



Brian Hermann, Ph.D. Associate Professor Of Biology



Ron Ellis Director of Bands



Langston Clark, Ph.D. Associate Professor of Education



Kathy Ewoldt, Ph.D.
Assistant Professor of
Interdisciplinary
Learning and Teaching



William Land, Ph.D. Associate Professor of Education

BASEBALL

5 conference championships 3 NCAA regional appearances 3 All-Americans 88+ all-conference selections 40+ MLB draftees

MEN'S GOLF

4 individual NCAA qualifiers
2021 NCAA Regional appearance
2 conference medalists
40+ all-conference selections

WOMEN'S CROSS COUNTRY

6 conference team titles
4 individual conference champions
2 All-Americans
1 top-25 national finish

WOMEN'S TENNIS

3 conference championships 1 NCAA regional appearance 55+ all-conference selections

MEN'S BASKETBALL

7 conference championships
4 NCAA Tournament appearances
1st NCAA postseason victory in any UTSA sport
2 All-Americans
2 NBA players
55 all-conference selections

MEN'S TENNIS

5 conference championships 4 NCAA regional appearances 70+ all-conference selections

WOMEN'S GOLF

6 NCAA regional appearances
4 conference team titles
5 conference medalists
30+ all-conference selections

WOMEN'S TRACK & FIELD

8 conference team titles
130+ individual conference champions
13 All-Americans
10 top-50 national finishes

MEN'S CROSS COUNTRY

8 conference team titles
6 individual conference champions
1 top-25 national finish

MEN'S TRACK & FIELD

14 conference team titles
150+ individual conference champions
18 All-Americans
6 top-50 national finishes

WOMEN'S SOCCER

1 conference championship 1 NCAA Tournament appearance 44+ all-conference selections

VOLLEYBALL

6 conference championships
3 NCAA Tournament appearances
3 All-Americans
50+ all-conference selections

FOOTBALL

1 conference championship
3 bowl game appearance
6 All-Americans
80+ all-conference selections
15 NFL players

WOMEN'S BASKETBALL

4 conference championships 2 NCAA Tournament appearances 25+ all-conference selections

SOFTBALL

5 conference championships 2 NCAA regional appearances 75+ all-conference selections



UTSA Student-Athlete Graduation Success Rate 82%; Federal rate 60%

•Student-athletes in 60+ different majors across multiple colleges on campus

School/College	Total S-A's
College of Business	84
Education and Human Development	7
College of Engineering & Integrated Design	25
Liberal and Fine Arts	56
Health, Community and Policy	73
Sciences	16
University College	46
Graduate School	21
Exploratory Programs	25
Post Baccalaureate	5
Honors College	16

- In 2021-22, 40 student-athletes competing with earned degrees (pursing second undergraduate degree or graduate school)
- More than 50% of student-athletes have maintained a 3.0 or greater UTSA GPA
- In 2021, over 30% of student-athletes received academic honors

 Honor Roll, Dean's List, President's List

2020-21 STUDENT-ATHLETE DEMOGRAPHICS



Total student-athletes

Our student-athletes reflect the demographics of UTSA's overall student body – a high percentage come from underrepresented, low-income households and are the first in their family to attend college.

AUSTRALIA AUSTRIA BARBADOS BULGARIA CANADA **CAYMAN ISLANDS** CHILE **ESTONIA GERMANY GRENADA HONG KONG IRELAND** ITALY **JAMAICA MEXICO NIGERIA NORWAY PERU PORTUGAL** RUSSIA SERBIA **SOUTH AFRICA SPAIN SWITZERLAND** UNITED KINGDOM

6596 ARE UNDERREPRESENTED

ARE FROM THE STATE OF TEXAS

12%

ARE INTERNATIONAL STUDENTS REPRESENTING 25 COUNTRIES





STRUCTURED PERSONAL DEVELOPMENT

- Leadership Development
- Career Development / Networking Opportunities
- Personal Brand Development
- Time Management
- Preventative Programming
- Community Outreach
- Study Skills Training

INTANGIBLES

- Confidence
- Self-motivation
- Discipline
- Teamwork
- Leadership
- Will to Win/Resilience
- Preparedness•
- Time Management

ATHLETIC SCHOLARSHIP PROVIDES

- Access to Education
- Top level Athletic and Personal Training
- Mentorship
- Community Support
- Access to Health and Safety Support Services



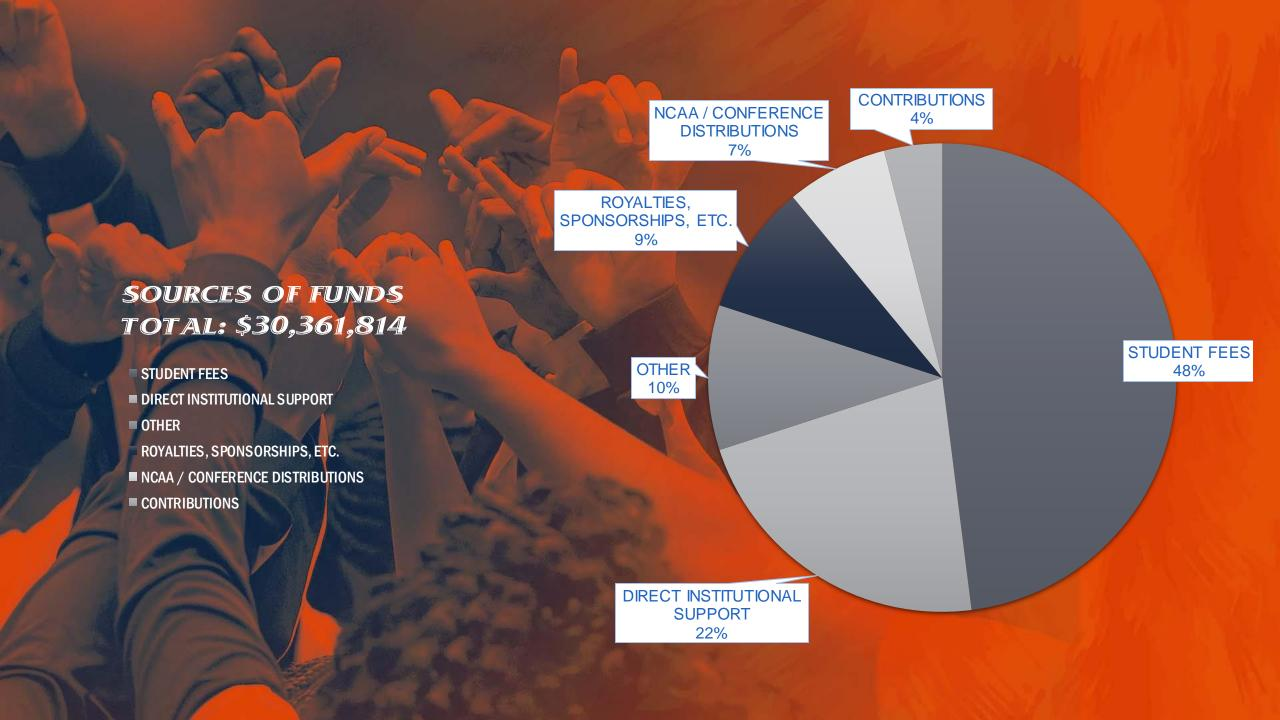


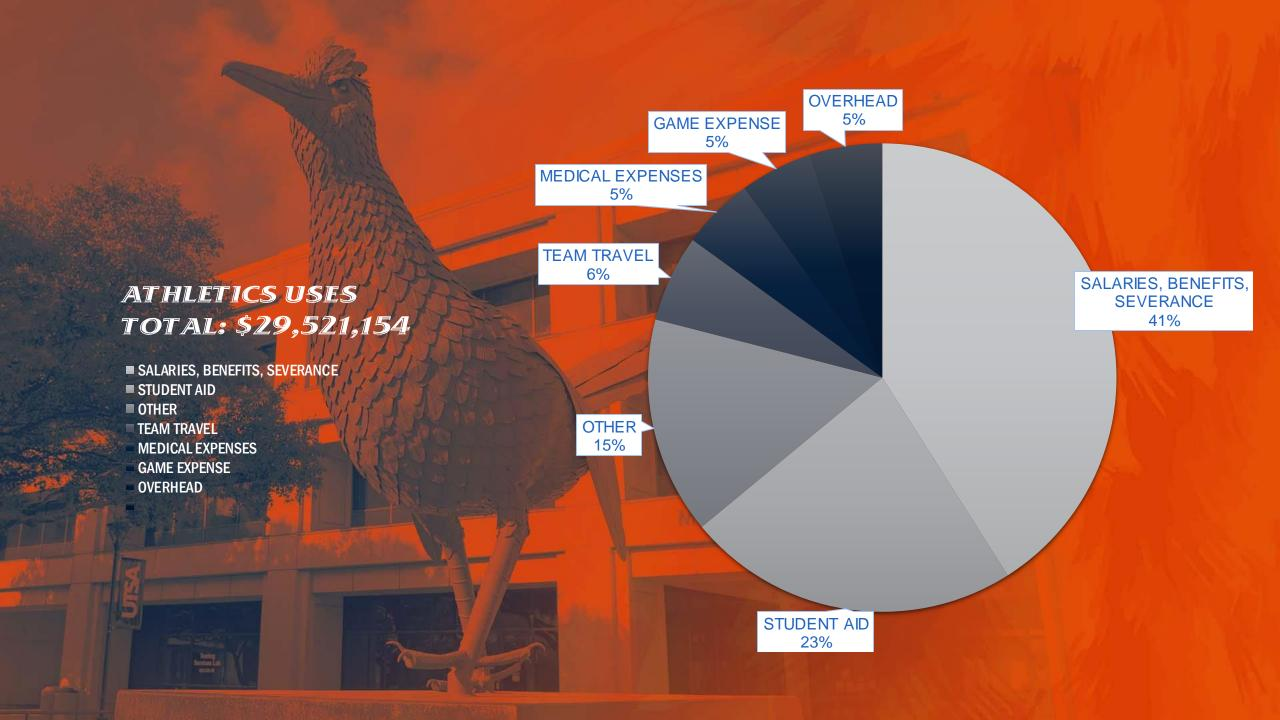
MANUFACTURING ENGINEER AT VIANT MEDICAL

- First Generation College Graduate
- CUSA All-Academic Team, 2018
- SAAC Rep Football, 2016-2018
- CUSA Commissioner's Honor Roll, Multiple
- NFF Hampshire Honor Society Hall of Fame Inductee, 2018
- Rowdy Readers Volunteer at Myers
 Elementary, 2018
- FTK Dance Marathon Volunteer, 2015-2017



NO ACCESS TO • State appropriated funds Permanent University Fund (PUF) • Tuition Revenue Bonds BUDGET OVERVIEW HOW WE GROW Ticket Sales Sponsorships Fundraising • Athletic Fee









New American Athletic Conference*	Total Expenses (FY20 Budget)	Student Fees & Institutional Support
Southern Methodist	\$68.8	N/A
Memphis	\$61.2	\$19.8
Temple	\$60.7	N/A
USF	\$59.5	\$36.1
East Carolina	\$48.5	\$25.1
Rice	\$42.0	N/A
North Texas	\$39.9	\$29.1
Tulsa	\$38.0	N/A
UAB	\$35.4	\$23.2
Charlotte	\$33.2	\$21.3
FAU	\$32.2	\$17.6
Tulane	\$31.8	N/A
UTSA	\$29.9	\$21.5
*Full Members Only		

BUDGET

- Between FY17 and FY21, athletics spending decreased by 2%
- While its overall
 expenditures decreased
 from FY17 to FY21,
 scholarship costs
 actually increased by
 14% and student-athlete
 medical expenses
 increased by 300%
- UTSA Athletics makes up
 5% of the entire UTSA
 budget

2306

of the student-athlete population receives no athletics scholarship assistance

386

\$5 MILLION back to the university in the form of tuition, fees and housing. These dollars help to support their respective colleges through the IRM model as well as campus-wide support services.

STRATEGIC PLAN DESTINATIONS





MODEL FOR STUDENT SUCCESS



Angelica Barrera
Associate Vice Provost of
Student Success



Shanda Hayden
Sr. Associate AD/Academics

ATHLETICS ACADEMIC SERVICES AND DIVISION OF STUDENT SUCCESS PARTNERSHIP

Athletics Academic Services and the UTSA Division of Student Success collaborate to provide tutoring and Student Success Coaching support to student-athletes. Fall 2021

- 116 student-athletes received Tutoring Support with 191 weekly tutoring requests
- UTSA tutors completed a total of 595 tutoring appointments with student athletes
- 40 weekly tutoring requests supported through TutorMe 24/7 Online Tutoring
- 46 student-athletes received individualized Student Success Coaching support
- 295 Student Success Coaching sessions completed
- 109 freshman student-athletes were enrolled in Roadrunner Success Playbook (RSP) Support







HEAD COACH / WOMEN'S BASKETBALL

2017 NATIONAL COACH OF THE YEAR FINALIST
SECOND-WINNINGIST COACH IN UNIVERSITY OF TEXAS HISTORY
CAREER WINNING PERCENTAGE OF 66%

HEAD COACH / FOOTBALL

2021 C-USA COACH OF THE YEAR
2021 NATIONAL COACH OF THE YEAR FINALIST
SAN ANTONIO EXPRESS-NEWS SPORTSMAN OF THE YEAR
BOWL APPEARANCES EACH OF HIS FIRST 2 YEARS

HEAD COACH / VOLLEYBALL

2018 MISSOURI VALLEY COACH OF THE YEAR
FORMER UTSA ASSISTANT COACH
WENT TO NCAA TOURNAMENT ALL 4 SEASONS AS PLAYER ATTEXAS A&M

GREAT PUBLIC RESEARCH UNIVERSITY



ACADEMIC PARTNERSHIPS

COLLABORATIONS BETWEEN ATHLETICS
AND CAMPUS DEPARTMENTS

KINESIOLOGY - DR. CHEEVER

ENGINEERING - DR. COMBS

MUSIC DEPARTMENT - RON ELLIS350+ in the Spirit of San Antonio marching band

MARKETING DEPARTMENT - DR. JENSEN



ENGINEERING

- UTSA COMPRESSIBLE FLOW LAB PROVIDES HIGH-SPEED IMAGING CAPABILITY AND AERODYNAMICS EXPERTISE TO UTSA SOFTBALL
- INTERPRETATION & ANALYSIS OF SPIN/FLIGHT DATA FROM HIGH-SPEED IMAGING AND RAPSODO
- HIGH SPEED VIDEO ALLOWS COACHES AND ATHLETES TO IMPROVE PITCH RELEASE AND SPIN

STRATEGIC GROWTH & INNOVATIVE EXCELLENCE





UTSA-UT HEALTH PARTNERSHIP

UT Health San Antonio plans to build a major community medical facility at UTSA's Park West Campus to meet the healthcare needs of San Antonio's growing population on the Northwest side. The facility will ultimately support the sports medicine program for UTSA student-athletes and has the potential to provide future collaborative opportunities in academics, research and health care delivery.





OLYMPIC-LEVEL HEALTHCARE UT HEALTH SAN ANTONIO PARTNERSHIP

SPORTS MEDICINE EXCELLENCE

We leverage our sister-institution relationship with UT Health San Antonio through a special partnership that gives UTSA's student-athletes 24/7 access to a primary care sports medicine doctor, as well as access to orthopedic surgeons and a variety of specialty physicians.

A UTSA ATHLETICS GIFT BOOSTS NEW ATHLETICS CENTER.

In September 2020, James H. and DeAnna Bodenstedt pledged \$5 million to support the Roadrunner Athletics Center of Excellence, a state-of-the-art, \$41.5 million athletic training facility on the Main Campus. As longtime friends and advocates for UTSA, the Bodenstedts established the Bodenstedt Chair for the Dean of Business in 2012. In 2015 they made a significant gift to support Distinguished Presidential Scholarships for transfer students and have also made notable contributions toward the Alumni Association and the President's UTSA Excellence Fund. A decade ago, Bodenstedt became the first private donor to make a million-dollargift to support the launch of Roadrunners Football.

66 99

DEANNA AND I ARE THRILLED TO BE IN A POSITION TO SUPPORT UTSA ATHLETICS. WE'RE PROUD TO INVEST IN UTSA STUDENT-ATHLETES WHO REPRESENT OUR GREAT INSTITUTION THROUGH THEIR DEDICATION TO COMPETITION AND ACADEMICS.

- James H.Bodenstedt '96, President and CEO of MUY! Companies



ROADRUNNER ATHLETICS CENTER OF EXCELLENCE





CITY AND COUNTY PARTNERSHIPS

SINCE 2003, CITY AND COUNTY
HAVE CONTRIBUTED OVER \$30M.

- 2022 Requesting \$8M from Bexar County for the construction of the Park West Field House
- 2022-Requesting \$10M from the City of San Antonio for a Basketball and Volleyball Training Facility





- Goal: \$70M
- Raised to Date:\$31M
 - 5,859 donors
 - 30,887 gifts
 - 3- \$1M Gifts
 - 1- \$5M Gift



PRIOR TO FOOTBALL

- 667 Athletic Supporters
- \$521,763 Annual Avg

CURRENT SUPPORT

- 7,040 Athletic Supporters
- \$6.28M Annual Avg

ALUMNI ENGAGEMENT

Over the past 10 years, UTSA has averaged an alumni giving participation rate of 5.02%. During this time span, the university has also averaged the third best participation rate within The University of Texas System, which is one of the largest and most prestigious university systems in the country.

Roadrunner alumni are also well-known for their commitment to UTSA Athletics. When it comes to support for our Roadrunner athletes, our alumni come out in full force through their engagement in athletics events and volunteer opportunities year-round.

30,000-4Alumni Engaged with Athletics

18K+

Alumni athletics email and Social media followers

1814-HAlumni football ticket buyers

15K+

Alumni Athletics event participants

Alumni athletics donors



SAN ANTONIO IS MILITARY CITY USA

Our location in Military City USA means we have a special responsibility to recognize the sacrifices made by those who defend our country. UTSA Athletics has organized Ticket for Troops in 2019 and Operation Defend the Dome in 2018 to provide football tickets to local active-duty and veteran military members in appreciation for their military service.





JANUARY 2021 - DECEMBER 2021

8,218
MENTIONS

Tropical Smoothie Cafe Frisco Bowl viewership

1.15 million viewers for national broadcast on ESPN

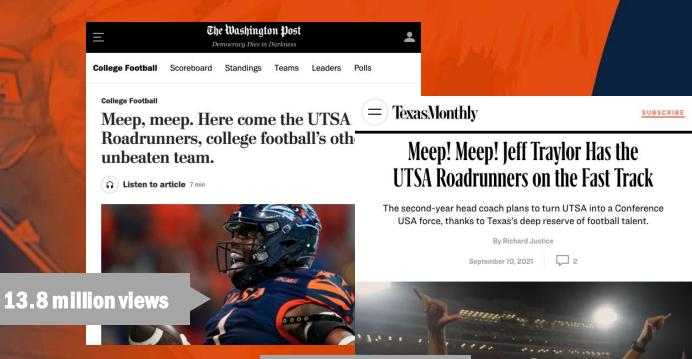
Also aired on national radio (via syndication and mobile apps)

9 AF
BILLION
TOTAL
AUDIENCE

\$187
MILLION
PUBLICITY
VALUE



- UTSA media relations generated 3 billion impressions and a \$70 million ad equivalency in 2021, and a significant portion of that was directly related to the successful football season.
- UTSA Football Twitter ranked second among all UTSA social media accounts in number of followers.







NCAAF

NFL

OLYMPICS

SUBSCRIBE

Q

Under Jeff Traylor, UTSA Football Is Reaching New Heights

Using the "Triangle of Toughness," the Roadrunners have climbed to 11–1 and have their eyes set on their first Conference USA title.

1.9 million views



@UTSAFTBL TWITTER

IMPRESSIONS

55.7 MILLION (236,667 PER DAY)

> LIKES 339,900

RETWEETS

67,200 LINK CLICKS

43,600

@UTSAATHLETICS TWITTER

IMPRESSIONS

6.0 MILLION (33,333 PER DAY)

> LIKES 29,400

RETWEETS 5,100

LINK CLICKS

@UTSAFTBLInstagram

Total accounts reached increased by 236%; engagement increased by 145%; and number of followers grew by 61.8% between October and December compared to the previous 90 days

@UTSAAthleticsInstagram

Total accounts reached increased by 162%; engagement increased by 338%; and number of followers grew by 5.4% between October and December compared to the previous 90 days







Uncertainty

Complexity

Pressure

ISSUES

- Decentralization of Governance in NCAA
 - Name, Image, Likeness
 - Transfer Portal
- NLRB and student-athletes as employees
 - Supreme Court ruling- Alston Case

