UTSA The University of Texas at San Antonio[™]

Campus Conversation 2.0

Faculty Senate Updates

Dr. Taylor Eighmy Dr. Kimberly Andrews Espy October 11, 2018



President's Distinguished Achievement Award Innovation and Impact (I²)

- One award for a faculty-led team (up to five people)
- Recognizes creative and innovative projects of high impact in any area relevant to UTSA's mission
- Selection criteria:
 - Degree of innovation and creativity
 - Effective use of partnerships
 - Impact/Outcomes

Faculty and chairs may submit nominations to the team lead's home college

Vice Presidential Searches

Vice President for Business Affairs

Vice President for Inclusive Excellence

Vice President for Information Management & Technology



Vice Provost, Academic Finance & Administration


Start date, December 3

College Business Officer at AAU & R1s since 2004

5 years non-profit & international finance

25 years Wall Street Finance & Real Estate experience

Yale BA, Dartmouth MBA



Academic Affairs Leadership Searches


Dean, College of Sciences

Vice Provost, Graduate Studies / Dean, Graduate School

Vice Provost, Academic Innovation

Vice Provost, Faculty Affairs

College of Public Policy planning



Initiative Overview Classroom to Career

N BRIEF	An integrated, campus-wide framework to identify,
	connect and align existing experiential learning
	programs and to pursue partnerships that could lead
	to new or expanded programs.

- LAUNCH September 2018
- TARGET75% student participation in some form of
experiential learning by graduation
- IMPACTIncreases in student engagement will directly supportUTSA's student retention efforts and strengthenpartnerships in the San Antonio community.

PARTNERSHIP
OPPORTUNITIESInternships, co-ops, field experiences, service
learning

DESTINATION A Model for Student Success



Honors College Residence

Provide Honors students integrated living:learning experiences

> -increase capacity and capabilities
> -deepen student experience
> -enhance UTSA's reputation



First-Year Retention

90.0%

80.0%	85% 5 YE MINI GO 20	MUM & NAT	RRENT IONAL RAGE	Math Matters, New Faculty Institute, GUIDE, Academic Pathways Pilot	
75.0%		Raised Admi	Degrees Success	PIVOT, CAMPUS, eeWorks, CLASS, s Marker Courses	73.4%
70.0% 65.0%	Raised Admissions Standards	Star	ndards	Graduation Help Desk, Retention Grants, Resiliency & Retention Program, SOAR,	
0.0%	56.1%		ng Reorganization, t Year Experience,	Foundation	
5.0% 0.0%	University Colleg		ntial Scholarships	One Stop Enrollment Center	•

Second-Year Persistence

70.0%

65.0%						Matters, Ne ite, GUIDE, / Pathy			62.6%
60.0%					DIVOT				
55.0%		Rais	sed Admissions Standards	Suc	egreeWork cess Marke				
50.0%	Raised Admissions						raduation H on Grants, R		
	Standards						tion Program rsonalized		
45.0%	43.9%		Advising Reo First Year Presidential S	Experience,		Foundatic One Stop	on Enrollment	Center	
	University	/ College	Tresidential St	cholarships					
40.0%	2009 201	0 2011	2012	2013 20	014 20	 015 20	16 201	17 20)18

Third-Year Persistence

60.0%

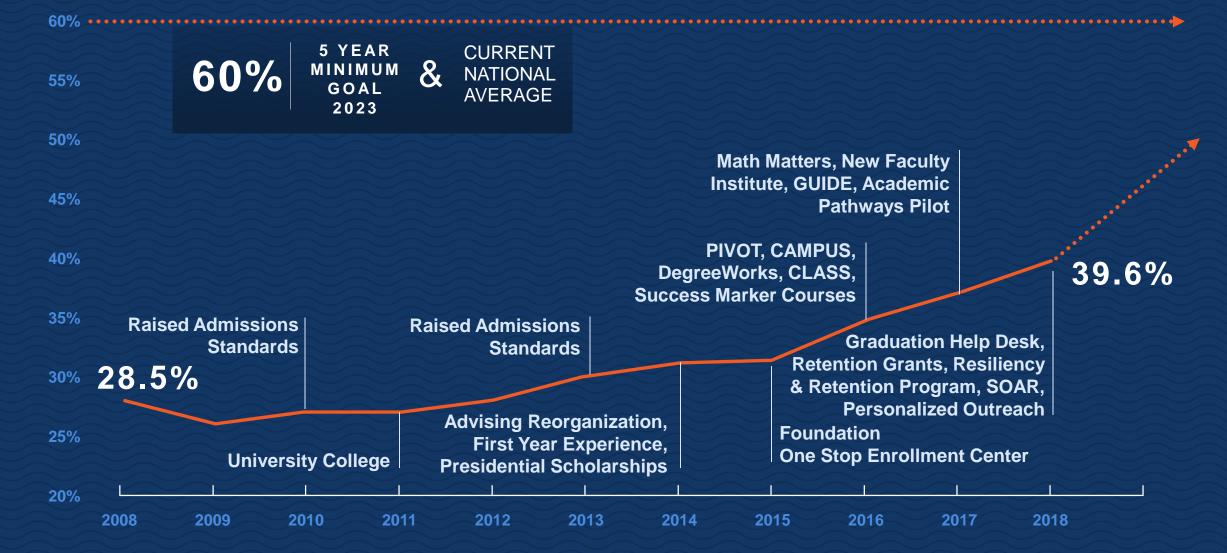
55.0%						Matters, Ne te, GUIDE, <i>I</i> Pathv			52.3%
50.0%			Raised Admissions Standards		PIVOT, (egreeWorks cess Markei				
45.0%	Raised Admissions Standards						aduation H		
40.0%	36.1%					& Retent	on Grants, F ion Progra rsonalized	m, SOAR,	
35.0%	Univers	sity College	Advising Reor First Year B Presidential So	Experience,		Foundatic One Stop	on Enrollmen	t Center	
30.0%	2009 2	2010 20	11 2012 2	2013 20	14 20	15 20	16 20	17 20	18

Four-Year Graduation Rates

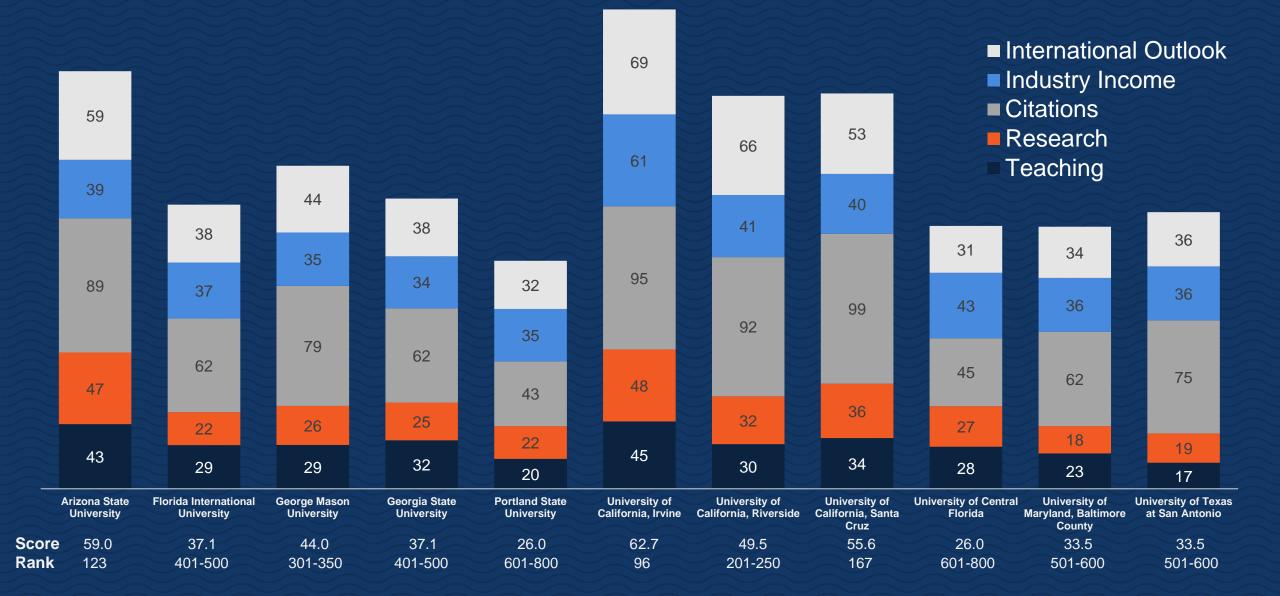
40%

35%		***************************************	***************************************
30%	35% ⁵ YEAR MINIMUN GOAL 2023	M & NATIONAL	Aath Matters, New Faculty Istitute, GUIDE, Academic Pathways Pilot
25%			25.1%
20%		DegreeWe	OT, CAMPUS, orks, CLASS, arker Courses
15%	Raised Admissions	Deised Admissions	Graduation Help Desk,
13 //	Standards	Raised Admissions Standards	Retention Grants, Resiliency
		Standards	& Retention Program, SOAR,
10%	7.4%		Personalized Outreach
		Advising Reorganization,	
5%		First Year Experience,	Foundation
	University College	Presidential Scholarships	One Stop Enrollment Center
00/			
0%	2000 2000 2010 2	2011 2012 2012 2014	2015 2016 2017 2018
	2008 2009 2010 2	2011 2012 2013 2014	2015 2016 2017 2018

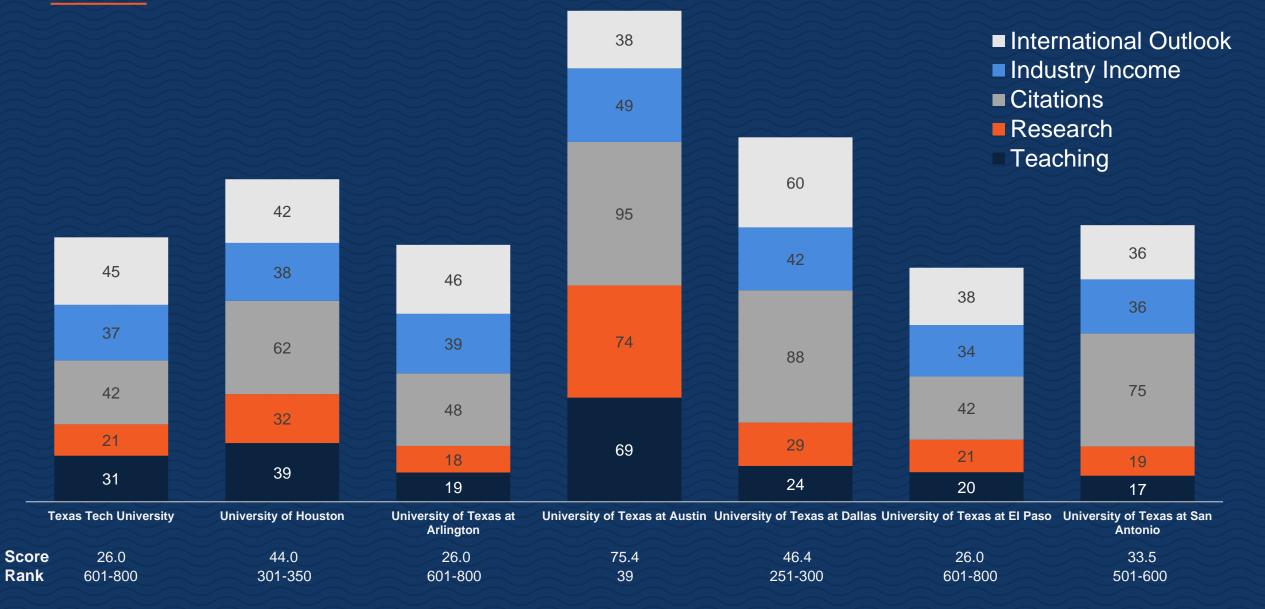
Six-Year Graduation Rates



Peer Models 2019 Times Higher Education World University Rankings



Texas Institutions 2019 Times Higher Education World University Rankings



Graham Weston **\$15 Million Gift**

For UTSA's proposed School of Data Science



Expanding the Downtown Campus Land Transfers Valued at \$13 Million

Parcels from the City of San Antonio and Bexar County for the National Security Collaboration Center, the School of Data Science and a new home for the College of Business

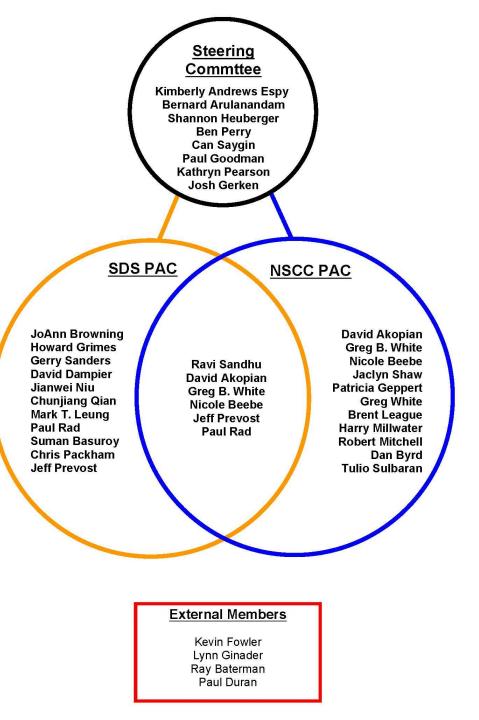


SDS/NSCC Planning

 \sim

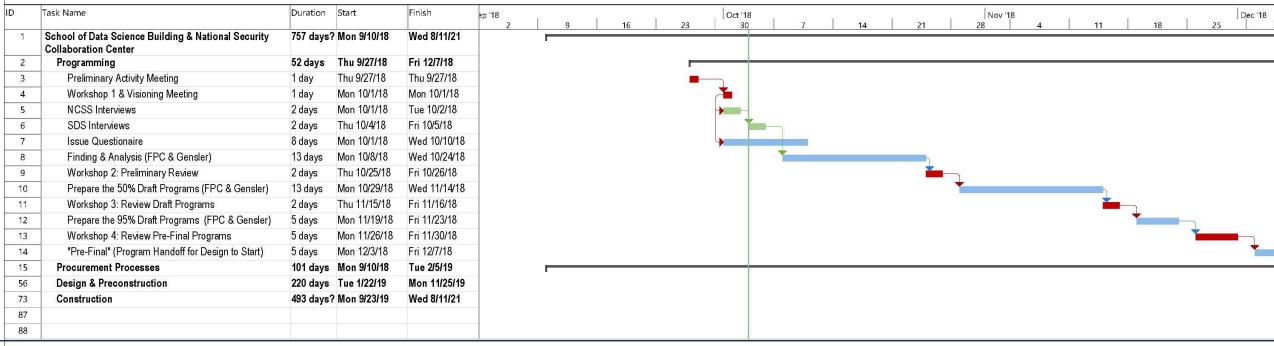


Faculty-Centered Planning Process





Programming Schedule



SDS/NSCC Planning

- Parking
- Transportation
- Environmental upgrades



Cattleman's Square Residential Tower

> Continental Hotel Residences

Current Downtown Campus Footprint

> New National Security Collaboration Center

Ten Year Plan 2018-2028

PHASE 1: 2018-2023 PHASE 2: 2023-2028

Relocated College of Business

> New School of Data Science



Questions? Thank you!